

## PEI HWA PRESBYTERIAN PRIMARY SCHOOL PRELIMINARY EXAMINATION

# PRIMARY 6 MATHEMATICS PAPER 1 (BOOKLET A)

18 August 2023

Name:	
Form Class / Register No.	: 6R/
	Total time for Booklets A and B: 1h
INSTRUCTIONS TO CANDIDA	ATES
Write your Name, Class and above.	Register No. in the spaces provided
2. DO NOT turn over this page	until you are told to do so.
3. Follow all instructions careful	lly.
<ol> <li>Answer all questions.</li> </ol>	
5. Shade your answers on the 0	Optical Answer Sheet (OAS) provided.
6. The use of calculator is NOT	ALLOWED.

This booklet consists of 6 printed pages, excluding the cover page.

#### Paper 1 (Booklet A)

Questions 1 to 10 carry 1 mark each. Questions 11 to 15 carry 2 marks each. For each question, four options are given. One of them is the correct answer. Make your choice (1, 2, 3 or 4). Shade the oval (1, 2, 3 or 4) on the Optical Answer Sheet. (20 marks)

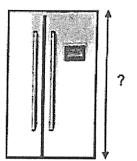
- 1. Which of the following is a common multiple of 6 and 8?
  - (1) 12
  - (2) 16
  - (3) 18
  - (4) 24
- 2. What does the digit 3 in 6.375 stand for?
  - (1) 3 ones
  - (2) 3 tenths
  - (3) 3 hundredths
  - (4) 3 thousandths
- 3. Which of the following is equal to  $4\frac{3}{5}$ ?
  - (1)  $\frac{12}{5}$
  - (2)  $\frac{17}{5}$
  - (3)  $\frac{23}{5}$
  - (4)  $\frac{43}{5}$

4. The diagram shows a home refrigerator. Which of the following could be the height of the refrigerator?





(4) 18 m



5. Sara had 6 pink, 9 purple and 5 brown ribbons. Find the ratio of the number of brown ribbons to the total number of ribbons she had.

6. What percentage of the stars are shaded?

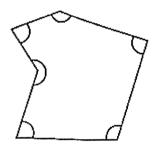


Arrange these masses from the heaviest to the lightest. 7.

3.18 kg	3 kg 108 g	3 <sup>1</sup> / <sub>8</sub> kg

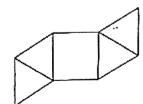
#### <u>Lightest</u> **Heaviest** $3\frac{1}{8}$ kg 3.18 kg 3 kg 108 g (1) 3 kg 108 g 3.18 kg (2) , 3 kg 108 g 3.18 kg (3) 3 kg 108 g 3.18 kg (4)

- In the figure, how many of the six marked angles are greater than 90°? 8.
  - 5 (1)
  - 2 (2)
  - 3 (3)
  - (4)




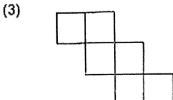
Which of the following is not a net of a solid? 9.

(1)

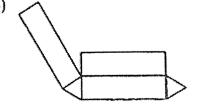


(2)





(4)



10. The table shows the mode of transport taken by a group of pupils to school. Which mode of transport is taken by the greatest number of pupils?

Mode of Transport	Number of Girls	Number of Boys
Car	35	35
Bus	34	39
Train	31	41
Cycling	19	25

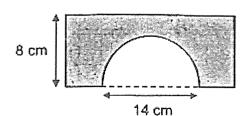
- (1) Car
- (2) Bus
- (3) Train
- (4) Cycling

11. Kimi bought  $\frac{3}{4}$  kg of flour. She used  $\frac{1}{4}$  of it to bake a cake. She packed the remaining flour into 3 bags equally. How much flour did she have in each bag?

- (1)  $\frac{1}{6}$  kg
- (2)  $\frac{1}{16}$  kg
- (3)  $\frac{3}{16}$  kg
- (4)  $1\frac{1}{2}$  kg

12. A semicircle was cut from a rectangle as shown below. The perimeter of the rectangle before it was cut was 56 cm. What is the perimeter of the shaded figure? (Take  $\pi = \frac{22}{7}$ )

- (1) 58 cm
- (2) 64 cm
- (3) 80 cm
- (4) 86 cm

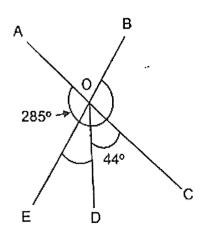


13. Danish reports to work at 09 30. The table shows the different travel options he can take to go to work.

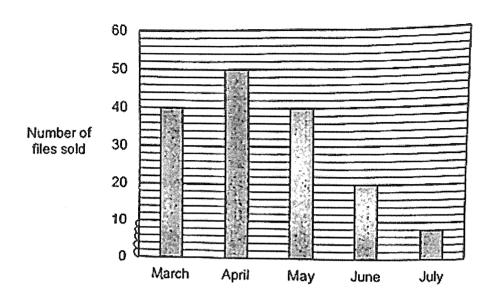
	From	То	Mode	Duration
Option A	Home	Interchange	Walk	15 min
Option B	Home	Interchange	Bus	10 min
Option C	Interchange	Workplace	Bus	1 h 20 min
Option D	Interchange	Workplace	MRT	1 h 10 min

This morning, Danish left home at 07 55 and reached his workplace 10 minutes before his reporting time. Which travel options did he take?

- (1) A and C
- (2) A and D
- (3) B and C
- (4) B and D
- 14. In the figure, AOC and BOE are straight lines. ∠AOB = 285°. Find ∠EOD.
  - (1) 31°
  - (2) 44°
  - (3) 61°
  - (4) 75°



15. The bar graph shows the number of files sold from March to July.



In which of the following months was the percentage change in the number of files sold the greatest?

- (1) March to April
- (2) April to May
- (3) May to June
- (4) June to July



## PEI HWA PRESBYTERIAN PRIMARY SCHOOL PRELIMINARY EXAMINATION

# PRIMARY 6 MATHEMATICS PAPER 1 (BOOKLET B)

18 August 2023			
Name:			
Form Class / Register No. : 6R/Parent's Signature			
Total time for Booklets A and B: 1h			
INSTRUCTIONS TO CANDIDATES			
<ol> <li>Write your Name, Class and Register No. in the spaces provided above.</li> </ol>			
2. DO NOT turn over this page until you are told to do so.			
3. Follow all instructions carefully.			
4. Answer all questions.			
5. Write all your answers in this booklet.			
6. The use of calculator is NOT ALLOWED.			
Marks (Booklet A) : 20			

This booklet consists <u>8</u> printed pages, excluding the cover page.

Total Marks (Booklets A and B):

Marks (Booklet B):

25

45

Questions 16 to 20 carry 1 mark each. Write your answers in the spaces provided. For questions which require units, give your answers in the units stated. (5 marks)

Do not write in this space

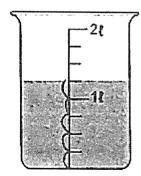
16. Find the value of  $\frac{3}{8} \times \frac{4}{9}$ 

Ans: \_\_\_\_

17. Express 2.9% as a decimal.

Ans:\_\_\_\_\_

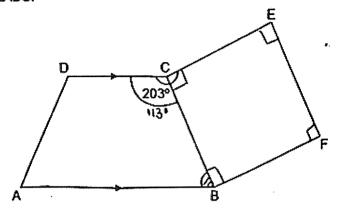
18. How much water is in the container?



Ans; mi

In the figure, ABCD is a trapezium and BCEF is a square. ∠DCE = 203\*.
 Find ∠ABC.

Do not write in this space



Ans:		0	400000
,			

 The picture graph shows the number of bags that were sold by a shop from Monday to Thursday.

Monday	$\Delta\Delta\Delta\Delta$	
Tuesday	***	
Wednesday	$\Delta \Delta $	
Thursday		
Each The representation	sents 2 bags.	

What was the average number of bags sold over the 4 days?

	ı	
Ans:		

Questions 21 to 30 carry 2 marks each. Show your working clearly and write your answers in the spaces provided. For questions which require units, give your answers in the units stated.

(20 marks)

Do not write in this space

21. (a) Simplify 12e + 10 - 4e - 7 + 3e

Ans: (a)\_\_\_\_\_

(b) Find the value of  $4n + \frac{3n-7}{2}$  when n is 5.

Ans: (b)\_\_\_\_

22. (a) Find the value of 8.92 - 3.50

Ans: (a)\_\_\_\_\_

(b) Find the value of 7.21 + 70

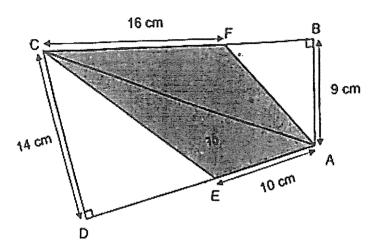
Ans: (b)\_\_\_\_\_

D	not write	,
in	this space	٥

	· · · · · · · · · · · · · · · · · · ·		Do not write in this space
23.	A ca	er travels 270 km on 30 t of petrol.	
	(a)	How many kilometres can the car travel on 1 t of petrol?	
		Ans: (a)km	
	(b)	How much petrol is needed for the car to travel 180 km?	
		Ans: (b) <i>t</i>	
24,	Ben	had some marbles. The number of blue marbles was $\frac{1}{2}$ the number of	
	red (	marbles. The number of red marbles was $\frac{4}{5}$ the number of green marbles.	
	(a)	Find the ratio of the number of blue marbles to the number of red marbles to the number of green marbles.	
		Ans: (a)	
	(b)	There were 42 blue and green marbles altogether. How many red marbles were there?	

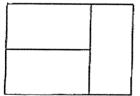
 The figure ABCD shows two right-angled triangles ABC and ACD joined together at line AC. Find the shaded area AECF.

Do not write in this space



Ans:	cm <sup>2</sup>
M119.	UIII

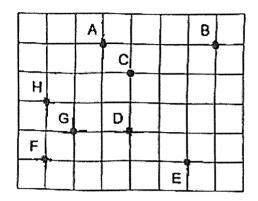
26. The figure is made up of 3 identical rectangles. The perimeter of the figure is 60 cm. What is the area of 1 rectangle?



_	ļ	1
Ans:	cm <sup>2</sup>	1

Do not write in this space

27. The square grid shows the positions of A, B, C, D, E, F, G and H.



(a) In the square grid, point \_\_\_\_\_ is north-west of point G.

Ans: (a)\_\_\_\_\_

(b) John is standing at one of the points in the square grid. He is facing point C. When he makes a  $\frac{3}{4}$  – turn clockwise, he faces point G. Which point is he standing at?

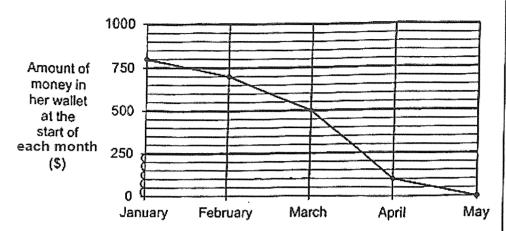
Ans: (b)\_\_\_\_\_

28. A container of juice can fill either 35 bottles or 55 cups exactly. The capacity of each bottle is 60 ml more than each cup. What is the capacity of a cup?

Δns· ml

Do not write in this space

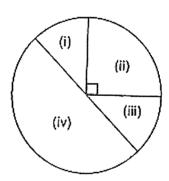
29. Lina had \$800 in her wallet. She spent some money from January to May. The line graph shows the amount of money in her wallet at the start of each month.



(a) In which month did Lina spend half of the money she had at first?

Ans:	(a)	

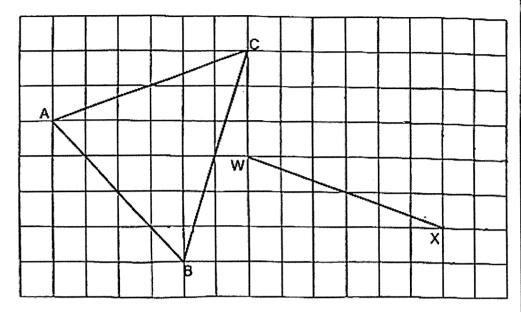
(b) The amount of money Lina spent in each month can be represented in the pie chart.



Complete the pie chart with the month that represents the amount of money Lina spent. Write J for January, F for February, M for March and A for April in the blanks below.

Ans: (b) (i)	(ii)	, (iii)	(iv)
--------------	------	---------	------

30. A triangle ABC is drawn on a square grid.



(a) Measure and write down the size of ∠ABC.

Ans: (a)\_\_\_\_\_

(b) Using the line WX, draw a parallelogram WXYZ such that it has the same perimeter as triangle ABC. Use a pencil to draw your diagram and label it clearly.



### PEI HWA PRESBYTERIAN PRIMARY SCHOOL PRELIMINARY EXAMINATION

#### PRIMARY 6 MATHEMATICS PAPER 2

	18 August 2023	
-	Name :	Parent's signature
F	Form Class / Register No. : 6R/	
A CALLANDA	-	Total time: 1h 30min
<u>11</u>	NSTRUCTIONS TO CANDIDATES	
1	. Write your Name, Class and Register No. in the spa above.	ces provided
2	. DO NOT turn over this page until you are told to do	so.
3.	. Follow all instructions carefully.	
4.	. Answer all questions.	
5.	Write all your answers in this booklet.	
6.	The use of an approved calculator is expected, when	re appropriate.

Booklet A:		Booklet B :		Total:	45
	1414-201-1411-1411-1411-1411-1411-1411-1		p	aper 2 :	55
			Total	Marks:	100

This booklet consists of 17 printed pages, excluding the cover page.

•		this margin
а	S	Please do not write beyond this margin

Questions 1 to 5 carry 2 marks each. Show your working clearly and write your answers in the spaces provided. For questions which require units, give your answers in the units stated. (10 marks)

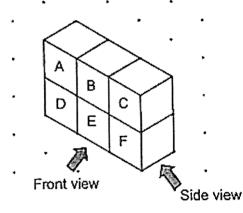
- 1. Use all the digits 0, 4, 5, 9 to form
  - (a) the largest number that is a multiple of 5.

Ans: (a) \_\_\_\_\_

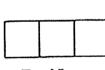
(b) the number that is closest to 5000.

Ans: (b)\_\_\_\_\_

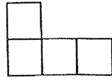
2. Cubes A, B, C, D, E and F are used to build a solid.



Name the cubes to be removed to have the same top, front and side views as shown below.



Top View



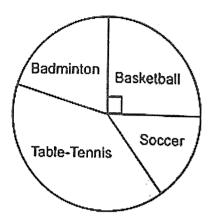
Front View



Side View

Ans:

3. The pie chart represents the sports played by some Primary 6 pupils. The number of pupils who played each sport is shown in the table.



Sport	Number of Pupils
Soccer	?
Basketball	47
Badminton	38
Table-Tennis	75

How many pupils played soccer?

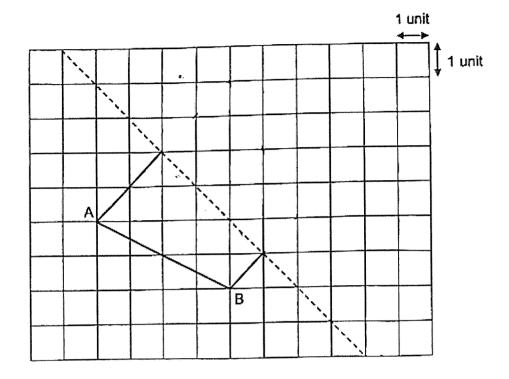
Ans:

Please do not write beyond this margin

4. At a fruit shop,  $\frac{5}{8}$  of the fruits were apples and the rest were oranges.  $\frac{2}{5}$  of the apples and 104 oranges were sold. Half of the total fruits at first were left. How many fruits were there at first?

Ans: \_\_\_\_

The figure shows part of a trapezium. The dotted line is the line of symmetry. 5.



- Draw on the square grid to complete trapezium ABCD. Use a pencil to draw (a) your diagram and label it clearly.
- What is the area of the trapezium? (b)

Ans: (b)\_\_\_\_\_\_ square units

3

Please do not write beyond this margin

margin
this n
beyond
write
5
용
Please
Lades

prov	ided. T	ns 6 to 17, show your w he number of marks ava part-question.	orking clearly and v silable is shown in t	vrite your an brackets [		of each marks)
6.	trave	and a van were 532 km I towards each other. Th n/h. Both vehicles did no	e car travelled at 8	7 km/h while	the van trave	rted to elled at
	(a)	What was the total dist	ance travelled by bo	oth vehicles i	n an hour?	
				1		
						And the state of t
				-		
				Ans: (a)		[1]
	(b)	At what time would the Leave your answer in 2				
				Ans: (b)		[2]
		Please do	not write in the ma	rgin		

7. A shop was having a sale.



(a) Beth bought a dress and a shirt. How much did she pay altogether? Give your answer in terms of y in its simplest form.

Ans: (a)\_\_\_\_\_[1]

Please do not write beyond this margin

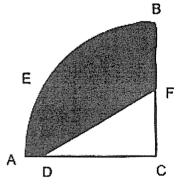
(b) Ann bought one of each item. She paid a total of \$140. Find the value of y.

Ans: (b)\_\_\_\_\_[2]

\ns:	[3]

Please do not write beyond this margin

The figure shows a quarter circle ABC and a rectangle CDEF. The length of AC is 10 cm. The sum of the lengths of EF and ED is 14 cm.



(Take  $\pi = 3.14$ )


(a) Find the area of the quarter circle ABC.

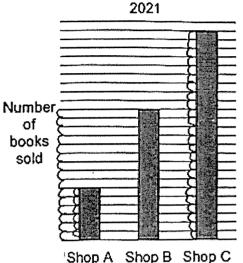
Ans: (a) \_\_\_\_\_[1]

(b) Find the perimeter of the shaded part DABF.

Ans: (b) \_\_\_\_\_[2]

The bar graphs show the number of books sold by shops A, B and C in 2020 and 10. 2021. Shop A sold the same number of books in 2020 and 2021. The number of books sold is not shown on both scales.





Shop A Shop B Shop C

Please do not write beyond this margin

The total number of books sold by shop B in 2020 and 2021 was 420. (a) How many books did shop A sell in the two years?

> Ans: (a) \_\_\_\_ [1]

Shops B and C sold the same number of books in 2022. Shop C had a (b) 25% decrease in the number of books sold from 2021 to 2022. What was the percentage increase in the number of books sold by shop B from 2021 to 2022?


> Ans: (b) \_\_\_\_\_ [2]

11.	Gopal uses cubes to form solids that follow a pattern.	The first four	solids	are
	shown helow			









Solid 1

Solid 2

Solid 3

Solid 4

(a) Study the pattern and complete the table for solid 5.

Solid	Number of painted cubes	Number of unpainted cubes	Total number of cubes
1	1	0	1
2	4	4	8
3	9	18	27
4	16	48	64
5			125

[1]

Please do not write beyond this margin

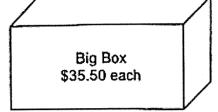
(b) Which solid has 196 painted cubes?


Ans: (b)\_\_\_\_\_[1]

(c) A total of 5832 cubes are used to build a solid. How many unpainted cubes are used in the solid?

Ans: (c)\_\_\_\_\_[2]

12. A shop sells big boxes and small boxes as shown.





Raja and Hannah bought the same total number of boxes. Both of them bought some big boxes. Raja bought 37 small boxes white Hannah bought 9 small boxes.

(a) Who paid more for the boxes? Find the difference in the amount paid by Raja and Hannah.

Ans: (a) Name:\_\_\_\_\_

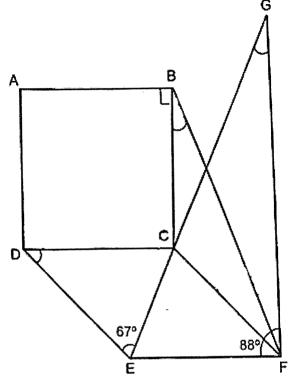
Amount: \_\_\_\_\_[2]

(b) Raja and Hannah spent less than \$3000 on the boxes altogether. What was the greatest possible number of big boxes Raja bought?

Ans: (b) \_\_\_\_\_[2]

Please do not write beyond this margin

14. ABCD is a square and CDEF is a rhombus. EFG is a triangle. ECG is a straight line. ∠EFG = 88°.



(a) Find ∠EDC.

Ans: (a) \_\_\_\_\_[1]

Please do not write beyond this margin

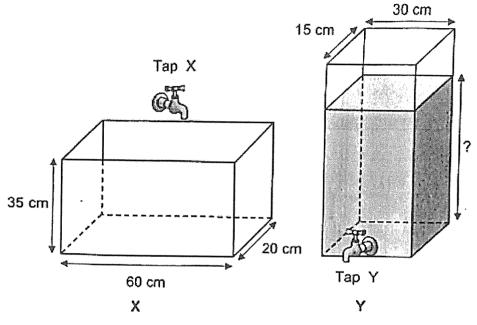
(b) Find ∠EGF.

Ans: (b) \_\_\_\_\_[1]

(c) Find ∠CBF.

Ans: (c) \_\_\_\_\_[2]

15. The diagram shows 2 tanks, X and Y, of different dimensions. X was empty while Y was filled with 25.2 t of water.



(a) What was the height of the water level in Y?

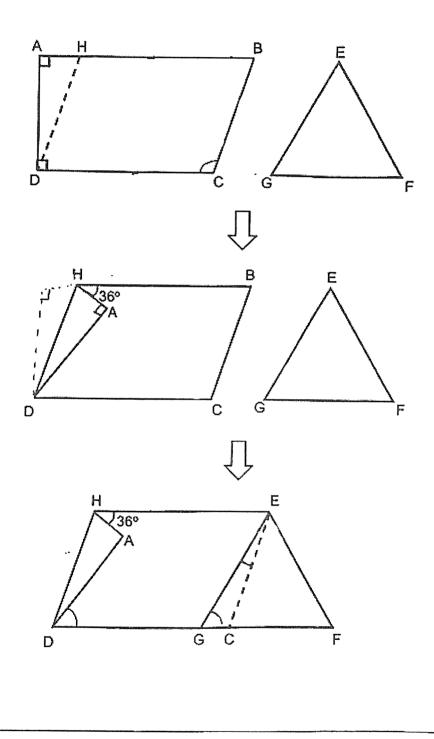
Ans:	(a)	[1]

Please do not write beyond this margin

(b) At 9 a.m., water from Tap X flowed in at a rate of 7.2 Umin while water flowed out from Tap Y at a rate of 3.6 Umin. Both taps were turned off when the height of the water level of X was the same as that of Y. At what time were the taps turned off?

Ans: (b)\_\_\_\_\_[3]

16. Sam had a trapezium ABCD and an equilateral triangle EFG. He folded the trapezium along the line DH to form a parallelogram HBCD. He then pasted the triangle over the parallelogram as shown.



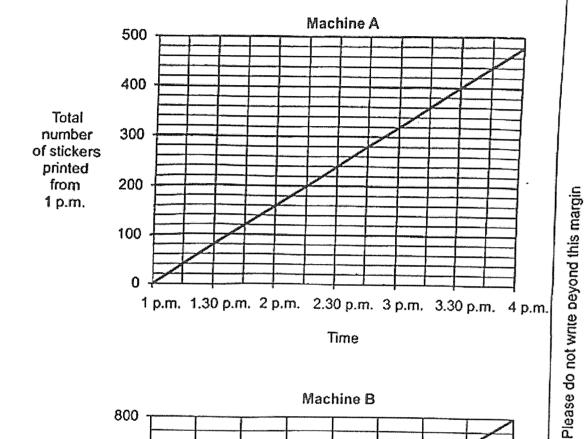
Please do not write beyond this margin

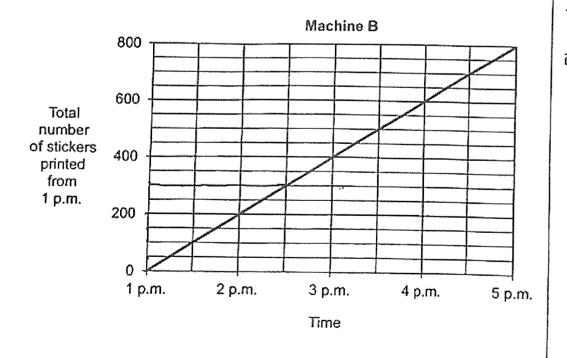
Please do not write in the margin

	(a)	Find ∠ADG.		
		•.	•	
			,	
			tol	
		Ans: (a)	_[3]	
	(b)	Find ∠CEG.		
		Ans: (b)	_[2]	
Please do not write in the margin				

Please do not write beyond this margin

A company used two machines A and B with different printing rates to print stickers.
 The graphs below show the total number of stickers printed by each machine from 1 p.m.





Please do not write in the margin

(	a	)
	****	

Statement	True	False	Not Possible to Tell
Machine B printed 40 more stickers than machine A in the first hour.			σ.
Machine A took 30 minutes less than machine B to print 400 stickers.			
Machines A and B printed a total of 640 stickers in $1\frac{1}{2}$ hours.			

[2]

Please do not write beyond this margin

(b) Both machines did not change their rates of printing throughout. When machine B had printed 800 stickers, how many stickers had machine A printed?

Ans: \_\_\_\_\_[2]

Please do not write in the margin End of paper