Henry Park Primary School Primary Five Science Weighted Assessment 1 2021

Name:		_ ()	Marks:	/ 15
Class:	Primary 5		Parent's Sigr	nature:
For que	stions 1 to 3, write your ans	wers in the space	provided.	Duration: 30 minutes
Questio	n 1			
	nah hung out two identical den. She wanted to find ou			
	-)	_		
	clothes line	wooden	Y	
	windy		no wind	
(a)	State the dependent and i (i) dependent variable: (ii) independent variable:		ables in the above expe	
(b)	Aminah's teacher told her Explain why this is importa	,	eriment a few times.	[1]

Question 1 continued

The table shows the results of Aminah's experiment.

T-shirt	Time taken to become dry completely (min)
x	30
Y	54

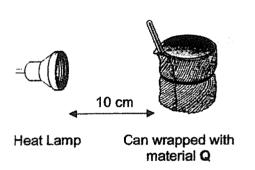
(d)	Aminah's teacher told her that she needs to carry out the experiment in a room using a fan to obtain a more accurate result.	
	Explain why doing the experiment outdoors may not produce an accurate result.	[1]

Pei Ling wanted to find out which material causes water to gain the least amount of heat.

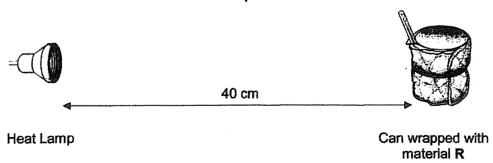
She used 3 different materials, P, Q and R, for her experiment. She wrapped each can with a different material. She placed the cans in the same room as shown below. She used similar heat lamps and similar cans for the experiment.

Set-up A thermometer material distance of 20 cm Can wrapped with material P

Set-up B



Set-up C



Question 2 continued

She recorded the temperature of the water at the start and 15 minutes later as shown in the table below.

	Temperature of water in can wrapped in (°C)			
Time (min)	Material P	Material Q	Material R	
. 0	10	10	10	
15	29	32	26	

(a)	State the temperature of the water at the start of the experiment.	I
	°C	
3as he	ed on the results, Pei Ling concluded that material R allows the water to gain least amount of heat.	
(b)	Pei Ling's teacher told her that her conclusion may not be correct.	ı
	Explain why.	•
	Ling's teacher told her that she needed to make an improvement to her erimental set-ups.	
(c)	State the change Pei Ling has to make.	
(d)	Suggest one advantage of using a temperature sensor and data logger instead of a thermometer in this experiment.	
(e)	It is important for an experiment to be a fair test.	

Bacteria N cause throat infection.

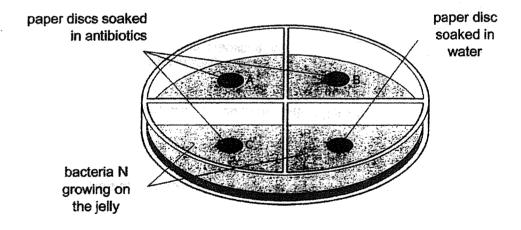
Throat infection can be treated with antibiotics. Antibiotics are medications that kill bacteria or slow down bacterial growth.

Mrs Wong investigated how effective different antibiotics (A, B and C) were at killing bacteria N.

What Mrs Wong did:

- Spread bacteria N on some jelly in a Petri dish.
- Placed three paper discs, each soaked in a different antibiotic, A, B and C, onto the jelly.
- Placed another paper disc soaked in water onto the jelly.

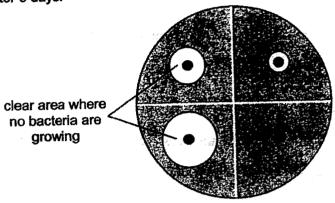
The diagram shows Mrs Wong's set-up at the start of the experiment.



Petri dish

Question 3 continued

Mrs Wong kept the Petri dish for 3 days and observed the results. The diagram shows the results after 3 days.



(a)	Which of the following variables must be kept the same during the experiment? Tick (\checkmark) the correct variables.	[2]
	(i) size of clear area around paper disc (ii) type of antibiotic used	
	(iii) amount of each antibiotic used (iv) thickness of paper discs used	
(b)	Suggest why there is no bacterial growth around paper discs A, B and C.	[1]
		-
(c)	Based on the results, which antibiotic, A, B or C, is most effective in treating throat infection?	[1]
	Antibiotic	
(d)	Explain your answer in (c).	[1] -

End of Weighted Assessment 1

ANSWER KEY

YEAR : 2021

LEVEL : PRIMARY 5

SCHOOL : HENRY PARK PRIMARY SCHOOL

SUBJECT : SCIENCE

TERM : WA1

Q1	 (a) (i) dependent variable: the time taken for the clothes to dry completely (ii) independent variale: location of the experiment (b) Repeating the experiment a few times will allow Aminah to take the average result causing the experiment's result to be the most reliable (c) Y (d) Using a fan will allow Aminah to obtain a more accurate result as in the room with the fan, the fan will be the source of wind blowing directly at T-shirt X. However, doing the experiment outsoors may not be soaccurate as there might be more amount of wind.
Q2	 (a) 10 (b) It is not a fair test as there is more than 1 changed variable in the set-up (c) Move the cans wrapped with material Q and R to have the same distance as P at 20cm (d) Using a temperature sensor and a data logger would be more accurate than using a thermometer (e) In a fair test, the test should only have one change variable
Q3	 (a) iii & iv (b) Paper discs A,B and C has antibiotics and the antibiotics killed the bacterias faster leaving the most clear area where no bacteria is grown. (c) C (d) The size of clear area around C was the largest thus, it killed the most bacteria.

Henry Park Primary School Primary Five Science Weighted Assessment 2 2021

lame:			_ ()	Mari	ks:/	15
lass:	Primary 5			Pare	ent's Signature:	
or que	stions 1 to 4,	write your ans	wers in the s	pace provided.	Duratio	n: 45 minutes
)uestio	n 1					
		pecimen N in a nen N. It comes		e specimen N from	m the cup.	
(a)	Open up s	pecimen N car	-		ure you do not brea	k the
	outer cove	-	alf of specime	en N with its seed	s inside. Draw the a	actual [2]
		at you see of s				,
/L\	Observes	and decoribe the	o outor covo	ina		[1]
(b)	Observe a	ind describe th	e outer cover	mg.		
	***************************************				HEALTH STREET,	and the latest and th
			(h)		- ation of the outer	f43
(c)	covering.	your observati	on in (b), sug	yesi a sullable tur	nction of the outer	[1]

Look at fruit X and Y below. You are given part of fruit X and Y. You are going to use The Universal Indicator to test and compare the acidity of these 2 fruits. The smaller the number (pH value), the more acidic the fruit is.

(a) Place a strip of the Universal Indicator on each fruit and observe the change in colour on the Universal Indicator.

Match the colour with the chart provided.

Write the number that best represents the colour that you see on the Universal Indicator (pH value of the fruits) in the boxes below.

[2]



Fruit X

pH value:

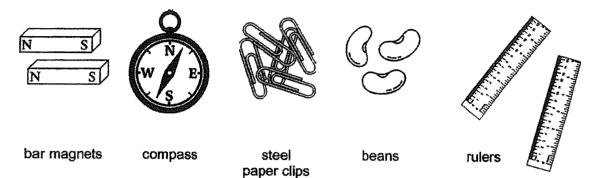


Fruit Y

pH value:

(b)	Which fruit (X or Y) is more acidic?	[1]
(c)	How did you arrive at your answer?	[1]

Look at the objects shown below.



(a) If you are asked to carry out an experiment to find out which bar magnet is stronger, which materials would you use?

in the table below, tick (\checkmark) against the materials you will use for the experiment.

[2]

Material	Tick (√)
Bar magnets	
Steel paperclips	
Compass	
Ruler	
Green beans	

(b) In the box below, complete the diagram to show how you will set up the experiment.

[2]

Magnet P

Magnet Q

Read the aim of the experiment stated below.

To find out if the type of substance dissolved in water affects the boiling point of water.

(a) Tick (✓) the variable(s) that must be kept the same in order that the experiment is a fair test.

[1]

Variable	Tick (✓)
Amount of water	
Type of substance	
Boiling point of the solution	
Mass of substance to be dissolved in the water	

The table below shows the steps for carrying out the experiment but they are not arranged in order.

(b) Arrange the first 4 steps correctly by writing the numbers (1, 2, 3 and 4) in the left column of the table below. Steps 5 and 6 have been done for you.

Step	Method
	Heat the solution until it boils.
	Measure the boiling point of the solution.
	Stir continuously until all the salt dissolves.
	Add some salt into a beaker of water.
5	Repeat steps 1 to 4 using sugar.
6	Repeat steps 1 to 4 using honey.

End of Weighted Assessment 2

ANSWER KEY

YEAR

: 2021

LEVEL

: PRIMARY 5

SCHOOL

: HENRY PARK PRIMARY SCHOOL

SUBJECT : SCIENCE

TERM

: WEIGHTED ASSESSMENT 2

Q1	(a)	
	(b)	Its outer covering is hard and rough.
	(c)	The outer covering protects the seeds in Specimen N.
Q2	(a)	Fruit X 2
		Fruit Y 5
	(b)	Fruit X
	(c)	After placing a strip of the Universal Indicator on Fruit X
		and Y, X had its colour closer to the one with the pH value
		closer to 0 compared to Fruit Y. Thus, as Fruit X has a
		lower pH value, it is more acidic.
Q3	(a)	Bar magnets, Steel paperclips, Ruler
	(b)	Magnet P Ruler Clip
		Magnot Q Steel clip
Q4	(a)	Amount of water, Mass of substance to be dissolved in
		the water
	(b)	3,4,2,1